ADAPTERS, BETWEEN-SERIES

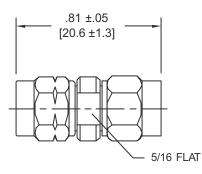
2.4mm / 2.9mm , DC - 40 GHz

SPECIFICATIONS: Models: 5151, 5152, 5153, 5154	RoHS Compliant
Electrical: Frequency Range VSWR DC - 18 GHz 18 - 26.5 GHz 26.5 - 40 GHz Impedance Operating Temp. Range	1.10:1 Max. 1.20:1 Max. 1.30:1 Max. 50 Ohms
Mechanical:	
2.4mm Connectors Mates with MILSTD-348 2.9mm Connectors	Passivated Stainless Steel Passivated Stainless Steel
Mates both Mechanically and Electrically with SMA, 3.5mm and K* Series Connectors Conductors	Gold Plated Beryllium Copper

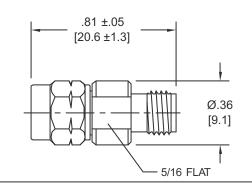


* K is a Trademark of Anritsu Corp.

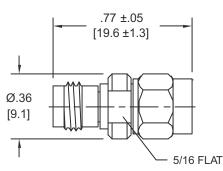
Model Number: **5154** 2.4mm Male / 2.9mm Male



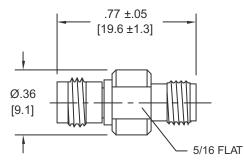
Model Number: **5153** 2.4mm Male / 2.9mm Female



Model Number: **5152** 2.4mm Female / 2.9mm Male







5154: REV C

Note: Dimensions in Brackets are Expressed in Millimeters and are for Reference Only.



Aeroflex / Inmet, Inc. • 300 Dino Drive, Ann Arbor, MI 48103 • U.S.A. 888-244-6638 or 734-426-5553 • FAX: 734-426-5557 www.aeroflex-inmet.com • inmetsales@aeroflex.com