ADAPTERS, IN SERIES

3.5mm, DC - 34 GHz

SPECIFICATIONS: Models: 5084, 5085, 5086

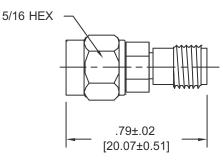
Electrical: Frequency Range VSWR	DC - 34 GHz 1.25:1 Max.
Impedance Operating Temp. Range	50 Ohms
Mechanical:	

3.5mm Connectors	Passivated Stainless Steel
Mates both Mechanically and Electrically with SMA, 2.9mm and K* Series Connectors	
Conductors	Gold Plated Beryllium Copper

* K is a Trademark of Anritsu Corp.

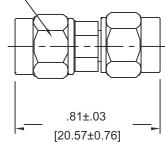
RoHS Compliant



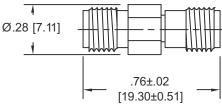


Model Number: 5085 Male/Male Connectors

2X 5/16 HEX



Model Number: 5086 Female/Female Connectors



Note: Dimensions in Brackets are Expressed in Millimeters and are for Reference Only. Units featuring very low return loss (VSWR) are also available.

5084: REV -



Aeroflex / Inmet, Inc. • 300 Dino Drive, Ann Arbor, MI 48103 • U.S.A. 888-244-6638 or 734-426-5553 • FAX: 734-426-5557 www.aeroflex-inmet.com · inmetsales@aeroflex.com

