$50\Omega$ 2000 to 3000 MHz

# **The Big Deal**

- Low insertion loss
- Sharp rejection
- Connectorized package



## **Product Overview**

ZX75HP-2000+ is a High pass filter in a rugged connectorized package covering 2000 to 3000 MHz. This filter outstanding sharp rejection, low insertion loss and power handling for use in sub-harmonic rejection applications.

# **Key Features**

Feature	Advantages		
Low insertion loss	Can be used in high performance applications.		
Good rejection	This enables the filter to attenuate spurious signals and reject harmonics for broad band frequency.		
Connectorized package	The connectorized package is easy to interface with other devices and well suited for test setups.		

Notes
A. Performance and quality attributes and conditions not expressly stated in this specification document are intended to be excluded and do not form a part of this specification document.

B. Electrical specifications and performance data contained in this specification document are based on Mini-Circuit's applicable established test performance criteria and measurement instructions.

C. The parts covered by this specification document are subject to Mini-Circuits standard limited warranty and terms and conditions (collectively, "Standard Terms"); Purchasers of this part are entitled to the rights and benefits contained therein. For a full statement of the Standard Terms and the exclusive rights and remedies thereunder, please visit Mini-Circuits' website at www.minicircuits.com/MCLStore/terms.jsp

# **High Pass Filter**

**50**O 2000 to 3000 MHz

## ZX75HP-2000+



CASE STYLE: KE1467

Connectors	Model
SMA-M/E	7Y75HD_2000_S+

#### Electrical Specifications at 25°C

			•				
Pa	rameter	F#	Frequency (MHz)	Min.	Тур.	Max.	Unit
Stop Band	Rejection Loss	DC-F1	DC-1600	20	34.3	-	dB
Stop Ballu	VSWR	DC-F1	DC-1600	-	20	-	:1
Pass Band	Insertion Loss	F2-F3	2000-3000	-	0.9	2.0	dB
Pass band	VSWR	F2-F3	2000-3000	-	1.4	2.32	:1

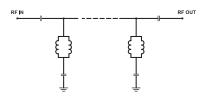
## **Features**

- Low insertion loss
- Sharp rejection
- Connectorized package

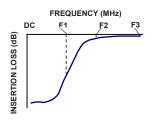
#### **Applications**

- Sub-harmonic rejection
- Transmitter/ Receiver
- Lab use

#### **Functional Schematic**



#### **Typical Frequency Response**



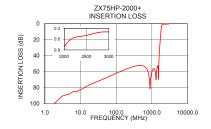
+RoHS Compliant The +Suffix identifies RoHS Compliance. See our web site for RoHS Compliance methodologies and qualifications

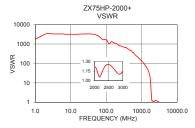
Maximum	Ratings
Operating Temperature	-40°C to 85°C
Storage Temperature	-55°C to 100°C
RF Power Input	2 W.

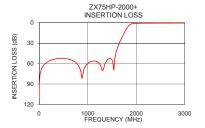
Permanent damage may occur if any of these limits are exceeded.

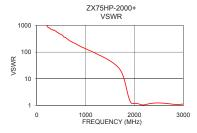
## Typical Performance Data at 25°C

Frequency (MHz)	Insertion Loss (dB)	VSWR (:1)	
1.0	110.47	1737.18	
10.0	82.72	3170.90	
300.0	53.73	709.71	
800.0	61.86	204.17	
1000.0	60.00	134.62	
1240.0	59.83	83.73	
1450.0	52.61	53.28	
1600.0	39.91	34.89	
1650.0	30.24	28.97	
1710.0	20.96	21.35	
1860.0	3.21	2.90	
1900.0	1.55	1.63	
1950.0	0.95	1.20	
2000.0	0.81	1.22	
2200.0	0.57	1.07	
2400.0	0.52	1.24	
2500.0	0.50	1.25	
2750.0	0.42	1.15	
2900.0	0.40	1.10	
3000.0	0.40	1.15	









Notes
A. Performance and quality attributes and conditions not expressly stated in this specification document are intended to be excluded and do not form a part of this specification document.

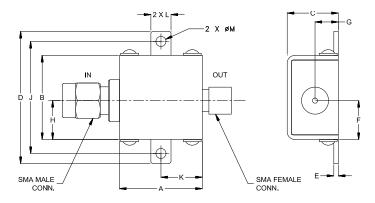
B. Electrical specifications and performance data contained in this specification document are based on Mini-Circuit's applicable established test performance criteria and measurement instructions.

C. The parts covered by this specification document are subject to Mini-Circuits standard limited to the rights and benefits contained therein. For a full statement of the Standard Terms and the exclusive rights and remedies thereunder, please visit Mini-Circuits' website at www.minicircuits.com/MCLStore/terms.jsp

#### **Coaxial Connections**

INPUT	SMA-Male
OUTPUT	SMA-Female

#### **Outline Drawing**



## Outline Dimensions (inch )

G	F	Е	D	С	В	Α	
.21	.349	.04	1.18	.46	.75	.74	
5.33	8.86	1.02	29.97	11.68	19.05	18.80	
Wt.		M	L	K	J	Н	
grams		.09	.18	.37	1.00	.349	
24.4		2.29	4.57	9.40	25.40	8.86	
		2.29	4.57	9.40	25.40	0.00	

Notes
A. Performance and quality attributes and conditions not expressly stated in this specification document are intended to be excluded and do not form a part of this specification document.
B. Electrical specifications and performance data contained in this specification document are based on Mini-Circuit's applicable established test performance criteria and measurement instructions.
C. The parts covered by this specification document are subject to Mini-Circuits standard limited warranty and terms and conditions (collectively, "Standard Terms"); Purchasers of this part are entitled to the rights and benefits contained therein. For a full statement of the Standard Terms and the exclusive rights and remedies thereunder, please vist Mini-Circuits' website at www.minicircuits.com/MCLStore/terms.jsp