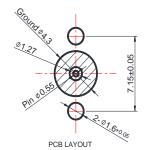
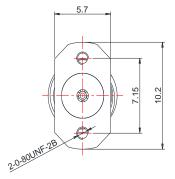
CONNECTOR DATASHEET

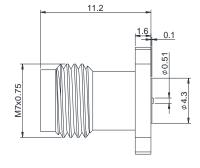
1.85MM(FEMALE) FOR PCB

1.85-KFD216-1

Gwave







*Dimensions are in mm

Configuration		
Connector 1 Type	1.85mm Female	
Connector 1 Impedance	50 Ohms	
Connector 1 Polarity	Standard	
Body Style	Straight	
Connector Mount Method	2 Hole Flange	
Connector 2 Interface Type	Pin	
Attachment Method	Contact	

Electrical Specifications

Frequency	DC to 67 GHz
Insertion Loss (dB)	\leq 0.05 xSqt.(f_Ghz)
Return loss/VSWR	1.25

Materials Information

Centre Contact	CuBe Gold Plated
Outer Contact	Stainless Steel
Body	Stainless Steel
Dielectric	PEI

Environmental Data

Temperature Range	-40°C to +165°C
2002/95/EC(RoHS)	Compliant

While the information has been carefully compiled to the best of our knowledge, nothing is intended as representation or warranty on our part and no statement herein shall be construed as recommendation to infringe existing patents. In the effort to improve our products, we reserve the right to make changes judged to be necessary.

Gwave Technology Inc.	Tel.: +86 10 86484190	Page
4 th Floor,New Material Plaza,Yongfeng Hi-Tech Base,Haidian	Fax: +86 10 86484190-0	_
District,Beijing ,China(100094) www.gwave-tech.com	email: gwave@gwave-tech.com	1/1